Mapping of Nine PC1 Districts Nutrition Support Program Health Department Govt. of Sindh

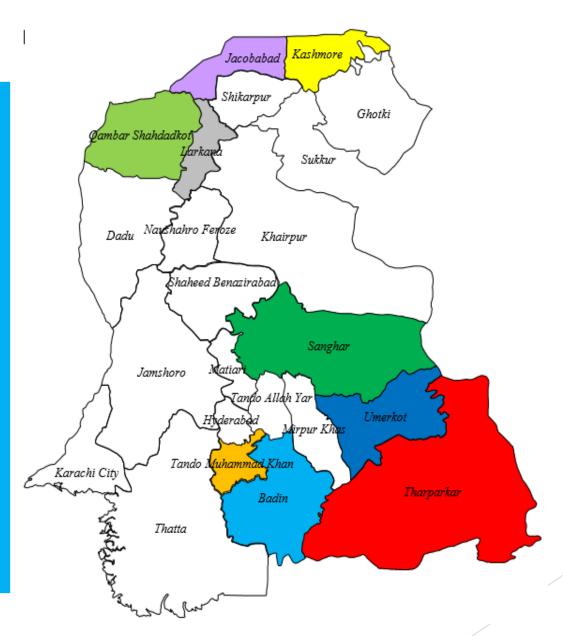
Sindh Demographic information

Sindh Profile

Estimated Population.....42 M

Children <5 years5.6 M

- Districts.....(23)
- Talukas.....(122)
- UC's.....(838)
- DHQ's.....(18)
- THQ's.....(44)
- RHC's.....(125)
- . BHU's(546)



PCI NSP Districts

Estimated Population11.4 M

- Children <5 years1.7 M
- PCI NSP Districts.....(9)

Talukas.....(41)

- UC's.....(351)
- DHQ's.....(9)
- THQ's.....(25)
- RHC's.....(43)
- . BHU's(304)

District Mapping


District mapping and planning exercise will be carried out at the start of the project, an initial capacity mapping and assessment process will be carried out to determine the scope and size of the NGO contracts as well as the NGO capacity gaps

The NSP team will provide support to the implementing agencies for the design of the NGO capacity assessment, for the mapping exercise,. Support will also be provided as needed once the Service delivery through NGOs is being implemented.

Actors Matrix for District Mapping

Actors Matrix has been developed for district mapping in nine PCI districts, the matrix comprises of information of geographical coverage which includes, district, tehsil, Union Council, Village name, population of village and health facilities under the DoH/PPHI, information of health facility staff, Medical Officer, WMO, Midwife, LHV, LHS, LHW and CMW will be collected. The information of LHWs will be taken as per the reporting Health facilities where they are assigned.

Actors Matrix for District Mapping



Population Coverage

S.#	Name of District	Total Population	LHW Covered Population	Uncovered Population	Children <5 years	Women
1	Badin	1,449,910	942,381	507,529	217,487	144,991
2	Tando Muhammad Khan	659,612	369,690	289,922	98,942	65,961
3	Umerkot	1,011,346	546,127	465,219	151,702	101,135
4	Sanghar	1,932,662	1,089,400	843,262	289,899	193,266
5	Tharparkar	1,299,735	581,404	718,331	194,960	129,974
6	Larkana	1397450	764075	633,375	209,618	139,745
7	Jacobabad	1,449,910	405,758	1,044,152	217,487	144,991
8	Kashmore	947,209	39,070	908,139	142,081	94,721
9	Kambar Shahdadkot	1,288,080	750,980	537,100	193,212	128,808
	Total	11,435,914	5,488,885	5,947,029	1,715,387	1,143,591

Health Facilities under DOH/PPHI

Sno	Districts	No. Health Facilities	HF managed by (DHO)	HF managed by (PPHI)	HF managed by (Others)
1	Tando Mohammad Khan	40	5	35	0
2	Badin	142	39	103	0
3	Umerkot	94	41	42	
4	Sanghar	101		90	0
5	Tharparkar	140	91	49	0
6	Larkana	70	16	52	2
7	Kamber	73	42	30	1
8	Jacobabad	44	37	7	0
9	Kashmore	65	7	31	27
	Total	769	289	439	41

4Wc/Partners Matrix

S. #	District	Partners	Donor / Funding Organization	Intervention/Activities	Total UC's in districts	Union Council covered
1	Badin	ACF	ACF	Severe Acute Malnutrition, Moderate Acute Malnutrition, Community Based Management of Acute Malnutrition, Infant and Young Child Feeding, Community Outreach	46	16
2	Umerkot	NDS	Concern Worldwide, UNICEF, WFP	Severe Acute Malnutrition, Moderate Acute Malnutrition, Community Based Management of Acute Malnutrition, Infant and Young Child Feeding, Community Outreach, WASH (Rehabilitation of Health Facility), Food Security (Food Vouchers, Kitchen Gardening & Conditional Cash Transfer)	27	12
3	Dadu	ACF	EU WINS	Severe Acute Malnutrition, Moderate Acute Malnutrition, Community Based Management of Acute Malnutrition, Infant and Young Child Feeding, Community Outreach, WASH (Rehabilitation of Health Facility), Food Security (Food Vouchers, Kitchen Gardening)	52	36
	Shikarpur	Save The Children	EU WINS	Severe Acute Malnutrition, Moderate Acute Malnutrition, Community Based Management of Acute Malnutrition, Infant and Young Child Feeding, Community Outreach, WASH (Rehabilitation of Health Facility), Food Security (Food Vouchers, Kitchen Gardening, Cash for work)	50	41
5	Thatta/Sajjawal	Merlin Intl	EU WINS	Severe Acute Malnutrition, Moderate Acute Malnutrition, Community Based Management of Acute Malnutrition, Infant and Young Child Feeding, Community Outreach, WASH (Rehabilitation of Health Facility), Food Security (Conditional Cash Transfer)	55	49
6	Ghotki	HANDS	UNICEF	Stunting Prevention Project, Management of Acute Malnutrition	42	9
7	Khairpur	Under Process	UNICEF	Stunting Prevention Project	76	76
8	Naushahro Feroze	Under Process	UNICEF	Stunting Prevention Project	51	51
9	Jamshoro	Shifa Foundation	UNICEF	Treatment of SAM Children	28	23

1	1 Tharparkar	Shifa Foundation	UNICEF & WFP	Severe Acute Malnutrition, Moderate Acute Malnutrition, Community Based Management of Acute Malnutrition, Infant and Young Child Feeding, Community Outreach	44	24
•	1 ITIAI pai kai	loandacion	OTTICEL & TYTT		• •	<u> </u>
1	2 Dadu	MCHIP/JHPIEGO	USAID	Cooking Demonstration/ Awareness Raising on Nutrition	52	52
1	3 Ghotki	MCHIP/JHPIEGO	USAID	Cooking Demonstration/ Awareness Raising on Nutrition	42	42
1	4 Jacobabad	MCHIP/JHPIEGO	USAID	Cooking Demonstration/ Awareness Raising on Nutrition	40	40
1	5 Khairpur	MCHIP/JHPIEGO	USAID	Cooking Demonstration/ Awareness Raising on Nutrition	76	76
1	6 Larkana	MCHIP/JHPIEGO	USAID	Cooking Demonstration/ Awareness Raising on Nutrition	44	44
1	7 Matiari	MCHIP/JHPIEGO	USAID	Cooking Demonstration/ Awareness Raising on Nutrition	19	19
1	8 Mirpurkhas	MCHIP/JHPIEGO	USAID	Cooking Demonstration/ Awareness Raising on Nutrition	54	54
1	Naushehro 9 Feroze	MCHIP/JHPIEGO	USAID	Cooking Demonstration/ Awareness Raising on Nutrition	51	51
2	0 Sanghar	MCHIP/JHPIEGO	USAID	Cooking Demonstration/ Awareness Raising on Nutrition	55	55

21	Shikarpur	MCHIP/JHPIE GO	USAID	Cooking Demonstration/ Awareness Raising on Nutrition	42	42
22	Sukkur	MCHIP/JHPIE GO	USAID	Cooking Demonstration/ Awareness Raising on Nutrition	46	46
23	Tando Allah Yar	MCHIP/JHPIE GO	USAID	Cooking Demonstration/ Awareness Raising on Nutrition	19	19
24	Tharparkar	MCHIP/JHPIE GO	USAID	Cooking Demonstration/ Awareness Raising on Nutrition	44	44
25	Thatta	MCHIP/JHPIE GO	USAID	Cooking Demonstration/ Awareness Raising on Nutrition	51	51
26	Umerkot	MCHIP/JHPIE GO	USAID	Cooking Demonstration/ Awareness Raising on Nutrition	27	27
27	Dadu	USAID	USAID	Community Mobilization Program for children 5 to 9 years at School Level to identify Malnutrition, Provision of Micronutrient at Health facility level and Behavior Changes of students	Not Specific	
28	Jacobabad	USAID	USAID	Community Mobilization Program for children 5 to 9 years at School Level to identify Malnutrition, Provision of Micronutrient at Health facility level and Behavior Changes of students	Not Specific	

31	Kashmore	USAID	USAID	Community Mobilization Program for children 5 to 9 years at School Level to identify Malnutrition, Provision of Micronutrient at Health facility level and Behavior Changes of students	Not Specific	
32	Khairpur	USAID	USAID	Community Mobilization Program for children 5 to 9 years at School Level to identify Malnutrition, Provision of Micronutrient at Health facility level and Behavior Changes of students	Not Specific	
33	Larkana	USAID	USAID	Community Mobilization Program for children 5 to 9 years at School Level to identify Malnutrition, Provision of Micronutrient at Health facility level and Behavior Changes of students	Not Specific	
34	Sukkur	USAID	USAID	Community Mobilization Program for children 5 to 9 years at School Level to identify Malnutrition, Provision of Micronutrient at Health facility level and Behavior Changes of students	Not Specific	
35	Jacobabad	Save The Children	WFP	Supplementary Feeding Program (Treatment of Moderately Acute Malnutrition)	40	24
36	Kashmore	The Johannitor	WFP	Supplementary Feeding Program (Treatment of Moderately Acute Malnutrition)	37	11
37	Sanghar	Shifa Foundation	WFP	Supplementary Feeding Program (Treatment of Moderately Acute Malnutrition)	55	9
38	Thatta/Sajjawal	National Program	WFP	Prevention of Stunting	51	51
39	Umerkot	Shifa Foundation	WFP	Supplementary Feeding Program (Treatment of Moderately Acute Malnutrition) Severe Acute Malnutrition, Moderate Acute Malnutrition, Community Based Management of	27	15
				Acute Malnutrition, Infant and Young Child Feeding, Community Outreach, Provision of MM		

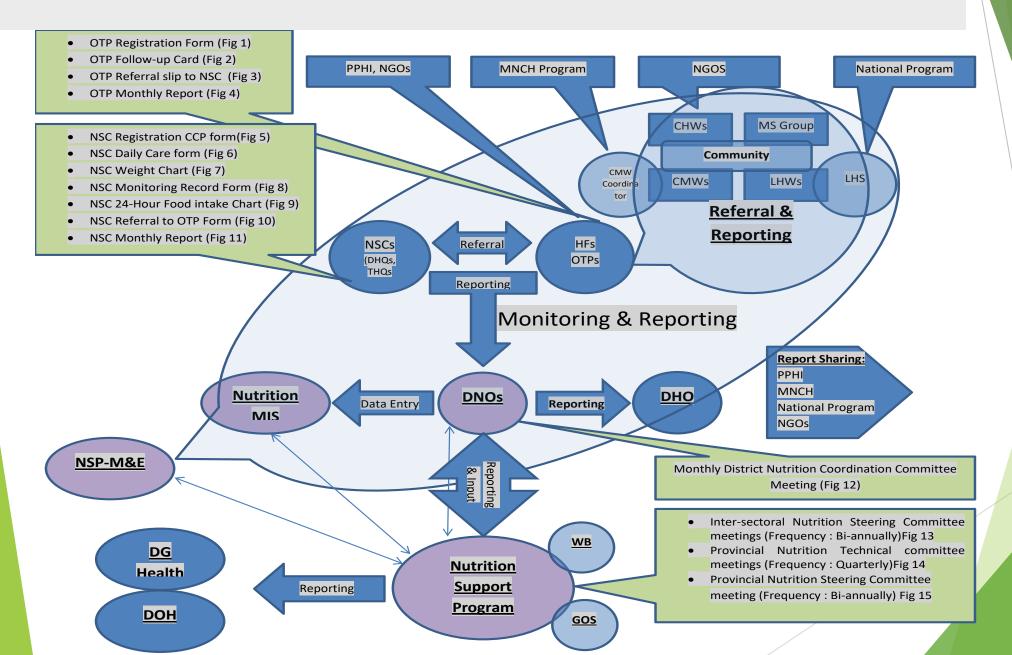
				Severe Acute Malnutrition, Moderate Acute		
				Malnutrition, Community Based Management of		
				Acute Malnutrition, Infant and Young Child Feeding,		
11	la cababa d	Court	World Bank	Community Outreach, Provision of MM Supplies and		40
41	Jacobabad	Govt	World Bank	Behavior Changes	40	40
				Severe Acute Malnutrition, Moderate Acute		
				Malnutrition, Community Based Management of		
	Kambar			Acute Malnutrition, Infant and Young Child Feeding,		
		C	Marial Danie	Community Outreach, Provision of MM Supplies and		40
42	Shahdadkot	Govt	World Bank	Behavior Changes	40	40
				Severe Acute Malnutrition, Moderate Acute		
				Malnutrition, Community Based Management of		
				Acute Malnutrition, Infant and Young Child Feeding,		
42	//aaha.	Court	Warld Dank	Community Outreach, Provision of MM Supplies and	27	27
43	Kashmore	Govt	World Bank	Behavior Changes	37	37
				Severe Acute Malnutrition, Moderate Acute		
				Malnutrition, Community Based Management of		
				Acute Malnutrition, Infant and Young Child Feeding,		
11	Larkana	Covt	World Pank	Community Outreach, Provision of MM Supplies and	4.4	4.4
44	Larkana	Govt	World Bank	Behavior Changes	44	44
				Severe Acute Malnutrition, Moderate Acute		
				Malnutrition, Community Based Management of		
				Acute Malnutrition, Infant and Young Child Feeding,		
45	Canahan	Court	Warld Dank	Community Outreach, Provision of MM Supplies and	EE	EE
45	Sanghar	Govt	World Bank	Behavior Changes	55	55
				Severe Acute Malnutrition, Moderate Acute		
				Malnutrition, Community Based Management of		
	Tando Muhammad			Acute Malnutrition, Infant and Young Child Feeding,		
		Court	World Doub	Community Outreach, Provision of MM Supplies and	40	10
46	Khan	Govt	World Bank	Behavior Changes	18	18
				Severe Acute Malnutrition, Moderate Acute		
				Malnutrition, Community Based Management of		

District Implementation Plan

Implementation of nutrition services under the supervision of DHO through its secondary (DHQ/THQ) and first level care facilities (RHCs), for community based nutrition activities and services through its community based workers programs (LHW/MNCH/EPI programs).

- ► Contracting to competitively selected NGOs for implementation of nutrition intervention in non LHW covered areas
- ▶ Public Private Partnership (PPHI)- for using the staff and premises of primary health care facilities under their management

NSP Reporting Mechanism



Thank You