### **MODULE ONE**

LEARNING OBJECTIVES HA	ANDOUTS AND EXERCISES
Introduce Participants, Training Course, Modules, and Course Objectives	Handout 1.1 Abbreviations and Acronyms Handout 1.2 Terminology for CMAM Handout 1.3 References and Further Reading PowerPoint: Overview of Community-Based Management of Acute Malnutrition (CMAM)
Discuss Acute Malnutrition and the Need for a Response	Handout 1.4 Key Information on Undernutrition PowerPoint: Overview of Community-Based Management of Acute Malnutrition (CMAM)
2. Identify the Principles of CMAM	Handout 1.5 CMAM Principles PowerPoint: Overview of Community-Based Management of Acute Malnutrition (CMAM)
3. Describe Recent Innovations and Evidence Making CMAM Possible	Handout 1.6 Classification of Acute Malnutrition for CMAM Handout 1.7 Screening and Admission Using MUAC PowerPoint: Overview of Community-Based Management of Acute Malnutrition (CMAM) RUTF packets Colored MUAC tapes (designed for use in community-based programs)
4. Identify the Components of CMAM and How They Work Together	Handout 1.8 CMAM Components and How They Work Together PowerPoint: Overview of Community-Based Management of Acute Malnutrition (CMAM)
5. Explore How CMAM Can Be Implemented in Different Contexts	Handout 1.9 Case Studies Handout 1.10 Implementing CMAM in Different Contexts Handout 1.11 Factors to Consider in Seeking to Provide Services for the Management of SAM Handout 1.12 Integrating CMAM into Routine Health Services at the District Level PowerPoint: Overview of Community-Based Management of Acute Malnutrition (CMAM)
6. Identify Key National and Global Developments and Commitments Relating to CMAM	WHO, WFP, the UN/SCN and UNICEF. 2007. Community-based management of severe acute malnutrition: A joint statement.  Video 1. Concern Worldwide Ethiopia Video  PowerPoint: Overview of Community-Based Management of Acute Malnutrition (CMAM)
Wrap-up and Module Evaluation	Handout 1.13 Essentials of CMAM
Field Visit to Outpatient Care Site	Handout 1.14 Field Visit Checklist

### **HANDOUT I.I** ABBREVIATIONS AND ACRONYMS

ACT	artemisinin-based combination therapy				
AED	Academy for Educational Development				
ARI	acute respiratory infection				
ART	antiretroviral therapy				
ARV	antiretroviral				
AWG	average daily weight gain				
ВСС	behavior change communication				
СВО	community based organization				
ССС	Community Care Coalition				
CDC	Centers for Disease Control				
СНС	child health card				
СНР	community health promoter				
CHPS	Community-Based Health Planning and Services Initiative				
CHPS-TA	Community-Based Health Planning and Services Initiative – Technical Assistance				
CHW	community health worker				
СМАМ	Community-Based Management of Acute Malnutrition				
CMV	combined mineral and vitamin mix				
CRS	Catholic Relief Services				
CSAS	centric systematic area sampling				
CSB	corn-soy blend				
СТС	community-based therapeutic care				
DHMT	district health management team				
DHS	Demographic Health Survey				
DSM	dry skim milk				
EBF	exclusive breastfeeding				
EDL	Essential Drug List				
ENA	Essential Nutrition Actions				
ENN	Emergency Nutrition Network				
EPI	expanded programme of immunization				
FANTA	Food and Nutrition Technical Assistance Project				



FAO	Food and Agriculture Organization of the United Nations				
FBF	fortified blended food				
GAM	global acute malnutrition				
GHS	Ghana Health Services				
GI	gastrointestinal				
GMP	height-for-age				
GSHP	High Impact and Rapid Delivery				
НВС	human immunodeficiency virus				
HEW	health management information system				
HFA	information, education and communication				
HIRD	Infant Feeding in Emergencies				
HIV	integrated management of childhood illness				
HMIS	Integrated Nutrition Action Against Malnutrition				
IEC	insecticide treated net				
IFE	international units				
IMCI	infant and young children feeding				
INAAM	kilocalories				
ITN	lipid-based nutrient supplement				
IU	average length of stay				
IYCF	lower respiratory tract infection				
KCAL	monitoring and evaluation				
LNS	moderate acute malnutrition				
LOS	Management of Acute Malnutrition in Infants Project of the Institute of Child Health				
LRTI	maternal and child health				
M&E	maternal and child health and nutrition				
MAM	Millennium Development Goal				
MDG	Millennium Development Goal				
MICS	Multiple Indicator Clause Survey				
мон	Ministry of Health				
MSF	Médecins Sans Frontièrs				

MUAC	mid-upper arm circumference				
NCHS	National Centre for Health Statistics				
NFDM	non-fat dry milk				
NGO	nongovernmental organization				
NRC	nutrition rehabilitation centre				
NRU	nutrition rehabilitation unit				
OI	opportunistic infection				
OICI	Opportunities Industrialization Centers International				
OPD	outpatient department				
ОТР	outpatient therapeutic programme				
ovc	orphans and vulnerable children				
PD	Positive Deviance				
PHC	primary health care				
PLHIV	people living with HIV				
PMTCT	prevention of mother-to-child transmition of HIV				
PRA	Participatory Rural Appraisal				
QHP	Quality Health Partners				
ReSoMal	Rehydration Solution for Malnutrition				
RRA	Rapid Rural Appraisal				
RUSF	ready-to-use supplementary food				
RUTF	ready-to-use therapeutic food				
SAM	severe acute malnutrition				
SC	stabilization centre				
SC-USA	Save the Children USA				
SD	standard deviation				
SFP	supplementary feeding programme				
SMART	Standardized Monitoring and Assessment for Relief and Transition				
SNNPR	Southern Nations, Nationalities, and People's Region				
SQUEAC	semi-quantitative evaluation of access and coverage				
SST	supplementary suckling technique				

SWOT	strengths, weaknesses, opportunities and threats				
ТВ	tuberculosis				
TF	task force				
TFC	therapeutic feeding centre				
UN	United Nations				
UNICEF	United Nations Children's Fund				
UN/SCN	United Nations System Standing Committee on Nutrition				
USAID	United States Agency for International Development				
VCT	voluntary counselling and testing				
WFA	weight-for-age				
WFH	weight-for-height				
WFP	World Food Programme				
WHO	World Health Organization				
WSB	wheat-soy-blend				



### **HANDOUT 1.2** Terminology for CMAM

### Acute Malnutrition

Acute malnutrition is a form of undernutrition. It is caused by a decrease in food consumption and/or illness resulting in bilateral pitting edema or sudden weight loss. It is defined by the presence of bilateral pitting edema or wasting (low mid-upper arm circumference [MUAC] or low weight-for-height [WFH]).

Note: The MUAC indicator cutoffs are being debated (see "Mid-Upper Arm Circumference [MUAC] Indicator" below). The WFH indicator is expressed as a z-score below two standard deviations (SDs) of the median (or WFH z-score < -2) of the World Health Organization (WHO) child growth standards (WHO standards), or as a percentage of the median < 80% of the National Centre for Health Statistics (NCHS) child growth references (NCHS references).

## Anthropomet ry

Anthropometry is the study and technique of human body measurement. It is used to measure and monitor the nutritional status of an individual or population group.

#### **Appetite**

Appetite is the decisive criteria for participation in outpatient care. The test is done at admission and at all outpatient care follow-on sessions to ensure that the child can eat ready-to-use therapeutic food (RUTF). If the child has no appetite, s/he must receive inpatient care.

#### Bilateral Pitting Edema

Bilateral pitting edema, also known as nutritional edema, kwashiorkor or edematous malnutrition, is a sign of severe acute malnutrition (SAM). It is defined by bilateral pitting edema of the feet and verified when thumb pressure applied on top of both feet for three seconds leaves a pit (indentation) in the foot after the thumb is lifted. It is an abnormal infiltration and excess accumulation of serous fluid in connective tissue or in a serous cavity.

The categories of bilateral pitting edema are:

Mild: Both feet (can include ankles), Grade +

Moderate: Both feet, lower legs, hands or lower arms, Grade + +

Severe: Generalized bilateral pitting edema including both feet, legs, hands, arms

and face, Grade + + +

## Centre-Based Care for SAM

Centre-based care for SAM refers to the management of SAM with or without medical complications in inpatient care until weight recovery is achieved.

Before the development of CMAM or in the absence of the CMAM approach, children with SAM were exclusively managed as inpatients receiving medical treatment and nutrition rehabilitation until weight recovery is achieved.

#### Community-Based Management of Acute Malnutrition (CMAM)

CMAM refers to the management of acute malnutrition through: 1) inpatient care for children with SAM with medical complications and all infants under 6 months old with SAM; 2) outpatient care for children with SAM without medical complications; 3) community outreach; and 4) services or programs for children with moderate acute malnutrition (MAM) that may be provided depending on the context.

CMAM evolved from Community-Based Therapeutic Care (CTC), which is a community-based approach for the management of acute malnutrition in emergency settings, and



	comprises the key components of community outreach, supplementary feeding programs (SFPs), outpatient care programs (OCPs) and stabilization centers (SCs).  Other variants of CMAM include ambulatory care or home-based care (HBC) for SAM.			
CMAM Programs versus CMAM Services	Implementing agencies manage CMAM programs. The Ministry of Health (MOH) or private health care providers at health facilities (or in the communities) provide CMAM services.			
Community Outreach	Community outreach for CMAM includes community assessment, community mobilization, active case-finding and referral, and case follow-up.			
Community Referral	Community referral is the process of identifying children with acute malnutrition in the community and sending them to the health facility for CMAM services.			
Community Volunteer	A community volunteer is a person who conducts outreach for community mobilization, screening, referral and follow-up in the community. He or she can receive an incentive but no remuneration.			
Coverage	Geographical coverage refers to the availability of CMAM services (i.e. geographical access) through the decentralization and scale-up of CMAM services. Service or programme coverage refers to the uptake of CMAM services (service access and use). Geographical coverage can be defined by the ratio of health facilities with CMAM services to health facilities per district, or by the ratio of children with SAM in treatment to children with SAM in the community (estimated with direct methods or indirect methods).			
	Geographical coverage, defined by the ratio of children with SAM in treatment to the total number of children with SAM identified in the community at a particular time, is measured by a population survey in the study population (i.e., cluster survey; the study population is living in an area that can be larger than the catchment area of the health facilities with CMAM services).			
	Service or program coverage, defined by the ratio of children with SAM in treatment to the total number of children with SAM identified in the community at a particular time, is measured by a population survey (e.g., centric systematic area sampling [CSAS] method, semi-quantitative evaluation of access and coverage [SQUEAC] method, the study population is living within the catchment area of the health facilities with CMAM services).			
Coverage Ratio	Coverage ratio is expressed as the ratio of children with SAM under treatment (a) to the total number of children with SAM identified in the community at a particular time (a+b). Children with SAM identified in the community are calculated as children with SAM under treatment (a) plus children with SAM who are not under treatment (b). [Coverage ratio = a/(a+b)].			
Essential Health Care Package	Essential health care package refers to the set of services provided at health facilities, as mandated by the national health policy. The package varies based on the health facility type (e.g., health centre versus health post).			
F75 Formula 75 (75 kcal/100ml) is the milk-based diet recommended by WHO for the stabilization of children with SAM in inpatient care.				

F100	Formula 100 (100 kcal/100ml) is the milk-based diet recommended by WHO for the nutrition rehabilitation of children with SAM after stabilization in inpatient care and was used in this context before RUTF was available. Its current principal use in CMAM services is for children with SAM who have severe mouth lesions and cannot swallow RUTF, and who are being treated in inpatient care.  Diluted F100 is used for the stabilization and rehabilitation of infants under 6 months of age in inpatient care.	
Global Acute Malnutrition (GAM)	GAM is a population-level indicator referring to overall acute malnutrition defined by the presence of bilateral pitting edema or wasting defined by WFH < -2 z-score (WHO standards or NCHS references). GAM is divided into moderate and severe acute malnutrition (GAM = SAM + MAM).	
Hand-Over of CMAM  CMAM  Hand-over refers to the actual transfer of roles and responsibility for CMAM ser from the nongovernmental organization (NGO) to the MOH. While the NGO or partner may continue to provide some financial or technical support following to over (e.g., purchase and transport of supplies, provision of training), MOH staff CMAM planning and provides CMAM services.		
Health Care	Health care is the prevention, treatment and management of illness and the preservation of mental and physical well-being through the services offered by health care providers. Health care embraces all the goods and services designed to promote health, including preventive, curative and palliative interventions, whether directed to individuals or to populations.	
Health Care Provider	Health care provider refers to the medical, nursing and allied health professionals, including community health workers (CHWs).	
Health Care System	A health care system refers to the organized delivery of health care.	
Health System	A health system consists of all structures, resources, policies, personnel, services and programs involved in the promotion, restoration and maintenance of health.	
Height-for- Age Index (HFA)		
Inpatient Care for the Management of SAM with Medical Complications	Inpatient care is a CMAM service treating children with SAM with medical complications until their medical condition is stabilized and the complication is resolved (usually four to seven days). Treatment then continues in outpatient care until weight recovery is achieved. Inpatient care for SAM with medical complications is provided in a hospital or health facility with 24-hour care capacity.	
In-Service Training	In-service training prepares health professionals to provide CMAM services by developing specific knowledge and skills according to their job qualifications while accounting for prior learning and work experience. It includes theoretical and practical training (e.g., on-the-job training, tutoring or mentoring, refresher training sessions).	
Integration of CMAM or	Integration of CMAM refers to the incorporation of CMAM into the national health system.	



CMAM Services	Integration of CMAM services refers to the incorporation of the CMAM services of inpatient care, outpatient care and community outreach into the national health care system. It assumes that the health care system has the capacity and competence for providing, strengthening, adapting, and maintaining quality and effective CMAM service with minimal external support.  Minimal external support refers to financial and technical support to the MOH for capacity strengthening and access to supplies.				
Kwashiorkor	See Bilateral Pitting Edema.				
Management of Illness	Management of a specific illness is the prevention, detection, referral for treatment, treatment, follow-up, and prevention of relapse of the illness.				
Marasmic Kwashiorkor	Marasmic kwashiorkor is the simultaneous condition of severe wasting (marasmus) and bilateral pitting edema (kwashiorkor).				
Marasmus	See Severe Wasting.				
Medical Complications in the Presence of SAM  Complications in the Presence of SAM  The major medical complications in the presence of SAM that indicate the major medical complications in the presence of same than the presence					
Micronutrient Deficiencies	upon mother/caregiver's request.)  Micronutrient deficiencies are a consequence of reduced or excess micronutrient intake and/or absorption in the body. The most common forms of micronutrient deficiencies are related to iron, vitamin A and iodine deficiency				
Mid-Upper Arm Circumferenc e (MUAC) Indicator	Low MUAC is an indicator for wasting, used for a child that is 6 to 59 months old. MUAC < 115 mm indicates severe wasting or SAM. MUAC ≥ 115 mm and < 125 mm indicates moderate wasting or MAM. MUAC cutoffs are being debated; for example, new suggestions could be MUAC < 115 mm for SAM and ≥ 115 and <125 for MAM. MUAC is a better indicator of mortality risk associated with acute malnutrition than WFH.				
Moderate Acute Malnutrition (MAM)	MAM, or moderate wasting, is defined by a MUAC $\geq$ 115 mm and < 125 mm (the cutoff is being debated) or a WFH $\geq$ -3 z-score and < -2 z-score of the median (WHO standards) or WFH as a percentage of the median $\geq$ 70% and < 80% (NCHS references).				
Moderate Wasting	MAM can also be used as a population-level indicator defined by WFH ≥ -3 z-score and < -2 z-score (WHO standards or NCHS references).				



Nutritional Edema	See Bilateral Pitting Edema.			
Edematous Malnutrition	See Bilateral Pitting Edema.			
Outpatient Care for the Management of SAM Without Medical Complications	Outpatient care is a CMAM service treating children with SAM without medical complications through the provision of routine medical treatment and nutrition rehabilitation with RUTF. Children attend outpatient care at regular intervals (usually once a week) until weight recovery is achieved (usually two months).			
Outreach Worker for CMAM	An outreach worker is a CHW, health extension worker (HEW) or community volunteer who identifies and refers children with acute malnutrition from the community to the CMAM services and follows up with the children in their homes when required.			
Pre-Service Training	Pre-service training is conducted at a teaching institution as part of the curriculum for a professional qualification. It can be at the pre-graduate, post-graduate or diploma level (e.g., in medical or nursing schools). It includes theoretical and practical training.  Practical training sessions can be simulations, demonstrations, on-the-job training, mentoring, etc.			
Ready-to-Use Therapeutic Food (RUTF)	treat SAM. RUTF has a similar nutrient composition to F100. RUTF is soft, crushable food			
Referral	A referral is a child who is moved to a different component of CMAM (e.g., from outpatient care to inpatient care for medical reasons) but has not left the program.			
Routine Health Services	Routine health services refer to those services provided at health facilities depending on staff capacity and facility resources. These services include the essential health care package and other services.			
Scale-Up	Scale-up involves the expansion of services (e.g., from the pilot phase to the program phase, as part of a strategy to expand geographical coverage to the targeted area or nationally).			
Self-Referral	Self-referral occurs when mothers/caregivers bring children to the outpatient care or inpatient care site without a referral from outreach workers (e.g., CHWs, volunteers).			
Severe Acute Malnutrition (SAM)	ilnutrition mm [cutoff being debated] or a WFH < -3 z-score [WHO standards] or WFH < 70% of t			



	SAM can also be used as a population-based indicator defined by the presence of bilateral pitting edema or severe wasting (WFH < -3 z-score [WHO standards or NCHS references]).			
Severe Wasting	Severe wasting is a sign of SAM. It is defined by a MUAC < 115 mm (cutoff being debated) or a WFH < -3 z-score (WHO standards) or WFH < 70% of the median (NCHS references).			
	Severe wasting is also called marasmus. The child with severe wasting has lost fat and muscle and appears very thin (e.g., signs of "old man face" or "baggy pants" [folds of skin over the buttocks]).			
Sphere Project or Sphere Standards	The Sphere Project Humanitarian Charter and Minimum Standards in Disaster Response is a voluntary effort to improve the quality of assistance provided to people affected by disaster and to enhance the accountability of the humanitarian agencies in disaster response. Sphere has established Minimum Standards in Disaster Response (often referred to as Sphere Standards) and indicators to describe the level of disaster assistance to which all people have a right. <a href="https://www.sphereproject.org">www.sphereproject.org</a>			
Stunting	Stunting, or chronic undernutrition, is a form of undernutrition. It is defined by a heightfor-age (HFA) z-score below two SDs of the median (WHO standards). Stunting is a result of prolonged or repeated episodes of undernutrition starting before birth. This type of undernutrition is best addressed through preventive maternal health programs aimed at pregnant women, infants, and children under age 2. Programme responses to stunting require longer-term planning and policy development.			
Transition of Programs	Transition refers to the process leading up to hand-over, including planning and preparation for the gradual transfer of roles and responsibilities for CMAM services from the NGO to the MOH, until hand-over is complete.			
Undernutritio n	Undernutrition is a consequence of a deficiency in nutrient intake and/or absorption in the body. The different forms of undernutrition that can appear isolated or in combination are acute malnutrition (bilateral pitting edema and/or wasting), stunting, underweight (combined form of wasting and stunting), and micronutrient deficiencies.			
Underweight	t Underweight is a composite form of undernutrition including elements of stunting and wasting and is defined by a weight-for-age (WFA) z-score below 2 SDs of the median (WHO standards). This indicator is commonly used in growth monitoring and promotion (GMP) and child health and nutrition programs aimed at the prevention and treatment of undernutrition.			
Wasting	Wasting is a form of acute malnutrition. It is defined by a MUAC $<$ 125 mm (cutoff being debated) or a WFH $<$ -2 z-score (WHO standards) or WFH $<$ 80% of the median (NCHS references).			
Weight-for- Age Index (WFA)	The WFA index is used to assess underweight. It shows how a child's weight compares to the weight of a child of the same age and sex in the WHO standards. The index reflects a child's combined current and past nutritional status.			
Weight-for- Height Index (WFH)	The WFH index is used to assess wasting. It shows how a child's weight compares to the weight of a child of the same length/height and sex in the WHO standards or NCHS references. The index reflects a child's current nutritional status.			

## HANDOUT 1.3 REFERENCES AND FURTHER READING

## MODULE ONE: OVERVIEW OF COMMUNITY-BASED MANAGEMENT OF ACUTE MALNUTRITION

- Caulfield, L., M. de Onis, M. Blössner and R. Black. 2004. "Undernutrition as an underlying cause of child deaths associated with diarrhea, pneumonia, malaria, and measles," *American Journal of Clinical Nutrition* 80:193-8.
- Collins, S. 2004. "Community-based therapeutic care: A new paradigm for selective feeding in nutritional crisis," *Humanitarian Practice Network Paper* 48, ODA. www.validinternational.org.
- Collins, S. et al. 2006. "Management of severe acute malnutrition in children," *Lancet* 368: 1992-2000. www.validinternational.org.
- Collins, S. and Yates, R. 2003. "The need to update the classification of acute malnutrition," *Lancet* 362: 249.
- Diop, E. et al. 2003. "Comparison of the efficacy of a solid ready to use food and liquid milk based diet for the rehabilitation of severely malnourished children: a randomized trial," American Journal of Clinical Nutrition 78: 302-7.
- Emergency Nutrition Network (ENN) et al. 2004. Module 2 in *Infant Feeding in Emergencies* (December). www.ennonline.net.
- Gatchell, V., V. Forsythe and P. Rees Thomas. The sustainability of Community-based Therapeutic Care (CTC) in non-acute emergency contexts. WHO Technical Background Paper.
- http://www.who.int/child-adolescent-health/New Publications/NUTRITION/CBSM/tbp 5.pdf
- Gross, R. and P. Webb. 2006. "Wasted time for wasted children: severe child undernutrition must be resolved in non-emergency settings," *Lancet* 367: 1209-1211. www.thelancet.com.
- Save the Children US, Concern Worldwide and FANTA/AED. 2005. Inter-agency meeting Feb 28-March
  - Presentations and ENN report on the meeting. www.fantaproject.org/focus/emergency.
- WHO, WFP, UN/SCN and UNICEF. 2006. "Informal consultation on the community-based management of severe malnutrition in children," Food and Nutrition Bulletin, Vol. 27, No. 3 (supplement). www. fantaproject.org.
- WHO, WFP, the UN/SCN and UNICEF. 2007. Community-based management of severe acute malnutrition: A joint statement.

#### MODULE TWO: DEFINING AND MEASURING ACUTE MALNUTRITION

- WHO Department of Health and Development. 2002. *Training Course on the Management of Severe Malnutrition*. Geneva: WHO.
- WHO. 1983. Measuring Change in Nutritional Status. Geneva: WHO

- WHO. 2000. Management of Nutrition in Major Emergencies. Geneva: WHO.
- Young, Helen and Susanne Jaspars. 2006. "The meaning and measurement of acute malnutrition in emergencies. A primer for decision-makers," ODI, Humanitarian Practice Network Paper No. 56, November.
- Reference material on weight and height equipment, where to purchase equipment and available kits:
  - http://www.fantaproject.org/downloads/pdfs/anthro\_4.pdf
- WHO Child Growth Standards. http://www.who.int/childgrowth/standards/

#### MODULE THREE: COMMUNITY OUTREACH

- Valid International. 2006. Community-based Therapeutic Care (CTC) A Field Manual. Oxford:
   Valid International. www.validinternational.org
- Emergency Nutrition Network (ENN). 2005. Operational Challenges of Implementing Community Therapeutic Care, ENN Report on an Interagency Workshop (Washington: February 28-March 2).
- Saul Guerrero. 2007. "Impact of non-admission on CTC program coverage," Field Exchange 31: 28-30, September.

## MODULE FOUR: OUTPATIENT CARE AND THE MANAGEMENT OF SAM WITHOUT MEDICAL COMPLICATIONS

- Valid International. 2006. Community-based Therapeutic Care (CTC): A Field Manual.
   Oxford: Valid International.
- WHO. 2008. Draft guidelines for health managers (not yet released).
- National guidelines for CMAM
- WHO or national guidelines for Integrated Management of Childhood Illness (IMCI)

## MODULE FIVE: INPATIENT CARE FOR THE MANAGEMENT OF SAM WITH MEDICAL COMPLICATIONS IN THE CONTEXT OF CMAM

- Collins, S, A. Duffield and M. Myatt. 2000. Adults: "Assessment of nutritional status in emergency affected populations," RNIS Supplement, ACC/SCN (July).
- ENN, IBFAN, Terre des Hommes, UNHCR, UNICEF, WFP, WHO. 2004. The Young Severely
  Malnourished Infant (chapter 8) in *Infant Feeding in Emergencies*, Module 2, version 1.0 for
  health and nutrition workers in emergency situations. www.ennonline.net
- The Sphere Project, *Humanitarian Charter and Minimum Standards in Disaster Response*. 2004 edition. www.sphereproject.org
- WHO. 2003. Guidelines for the inpatient treatment of severely malnourished children.
   Geneva.
- WHO/UNICEF. 2000. Management of the Child with Serious Infection or Severe Malnutrition: Guidelines for Care at the First-Referral Level in Developing Countries. www.who.int/child-adolescent-health/ publications/CHILD\_HEALTH/WHO\_FCH\_CAH\_00.1.htm



- WHO. 1999. Management of Severe Malnutrition: A Manual for Physicians and Other Senior Health Workers. Geneva. www.who.int/nut/publications
- WHO. 2004. Report on a consultation to review current literature on severe malnutrition.
   Geneva.
- WHO. 2002. Training Course on the Management of Severe Malnutrition. Geneva.
- Woodruff, B. and A. Duffield. 2000. "Adolescents: Assessment of nutritional status in emergency affected populations." RNIS Supplement, ACC/SCN (July). www.unsystem.org/SCN/publications
  - Indicates document is included in the Supplemental Reference Packet

## MODULE SIX: SERVICES OR PROGRAMMES FOR THE MANAGEMENT OF MODERATE ACUTE MALNUTRITION (MAM) IN THE CONTEXT OF CMAM

- WHO. 2000. The Management of Nutrition in Major Emergencies. Geneva.
- Médecins Sans Frontières (MSF). 2004. Nutrition Guidelines (revised), draft.
- WFP/UNHCR. 1999. Guidelines for Selective Feeding in Emergencies.
- The Sphere Project. 2004. Humanitarian Charter and Minimum Standards in Disaster Response. www. sphereproject.org
- WFP/UNHCR. 2000. Food and Nutrition Needs in Emergencies.
- USAID, Commodities Reference Guide. www.usaid.gov/our\_work/humanitarain\_assistance/ffp/grg
- WHO/UNICEF. 2000. Management of the Child with Serious Infection or Severe Malnutrition: Guidelines for Care at the First-Referral Level in Developing Countries.
   www.who.int/child-adolescent-health/ publications/CHILD HEALTH/WHO FCH CAH 00.1.htm

#### MODULE SEVEN: PLANNING CMAM SERVICES AT THE DISTRICT LEVEL

- Valid International. 2006. Community-based Therapeutic Care (CTC): A Field Manual. Oxford:
   Valid International. www.validinternational.org.
- Standardized monitoring and assessments for relief and transition (SMART), "Measuring mortality, nutritional status and food security in crisis situations (interpretation)." www.smartindicators.org.
- The Sphere Project. 2004. *Humanitarian Charter and Minimum Standards in Disaster Response*. www. sphereproject.org.
- UNICEF. 1990. Strategy for Improved Nutrition of Children and Women in Developing Countries. New York: UNICEF Program Division.
- WHO. 2007. Reference manual for policy makers and programme managers. Draft, December.

#### MODULE EIGHT: MONITORING AND EVALUATION OF CMAM

 Valid International. 2006. Community-based Therapeutic Care: A Field Manual. Oxford: Valid International. Chapters 9 & 10.

#### **HANDOUT 1.4** KEY INFORMATION ON UNDERNUTRITION

#### WHAT IS UNDERNUTRITION?

Undernutrition is a consequence of a deficiency in nutrient intake and/or absorption in the body and can take the form of:

- Acute malnutrition (bilateral pitting edema and/or wasting)
- Stunting
- Underweight
- Micronutrient deficiencies

Note: Malnutrition comprises both overnutrition (obesity) and undernutrition, but the term malnutrition is often used for forms of undernutrition (e.g., acute malnutrition).

Undernutrition in all its forms is a significant public health concern and an underlying factor in over 50 percent of the 10 million deaths from preventable causes among children under 5 each year<sup>1</sup>. All four types of undernutrition can overlap in the same child.

#### **Undernutrition Indicators**

	<b>Acute Malnutrition</b>	Stunting	Underweight	Micronutrient Deficiencies
Indicators	Low mid-upper arm circumference MUAC) or low weight-for-height WFH, wasting) OR Presence of bilateral pitting Edema	Low height- for- age (HFA)	low weight-for- age (WFA) combining wasting and stunting	

#### WHAT IS ACUTE MALNUTRITION?

- Acute malnutrition is caused by a decrease in food consumption and/or illness resulting in bilateral pitting edema or sudden weight loss. It is defined by the presence of bilateral pitting edema or wasting (low MUAC or low WFH).
- Acute malnutrition comprises both severe acute malnutrition (SAM) and moderate acute malnutrition MAM) and can have the following indicators (with cutoffs

	Bilateral Pitting Edema	MUAC*	WFH z-score (WHO standards or NCHS references)	WFH as a percentage of the median (NCHS references)
SAM:	Present	< 115 mm*	< -3	< 70%
MAM:	Not present	> 115 mm* and < 125 mm*	≥ -3 and < -2	≥ 70% and < 80%

<sup>&</sup>lt;sup>1</sup> Caulfield, L., M. de Onis, M. Blössner and R. Black. 2004. "Undernutrition as an underlying cause of child deaths associated with diarrhea, pneumonia, malaria, and measles," *American Journal of Clinical Nutrition* 80:193-8.

\_

<sup>\*</sup>cutoffs being debated



#### WHY FOCUS ON ACUTE MALNUTRITION?

- The World Health Organization (WHO), the World Food Programme (WFP), the UN Standing Committee on Nutrition (UN/SCN), and the United Nations Children's Fund (UNICEF) estimate that nearly 20 million children suffer from SAM worldwide and that SAM contributes to more than one million deaths of children under 5 every year.
- The importance of underweight (low WFA) and stunting (low HFA) in contributing to child illness and mortality is well accepted. As such, development programs (e.g., growth monitoring and promotion [GMP], integrated management of childhood illnesses [IMCI]) and child survival interventions have focused on these forms of undernutrition in health and nutrition prevention and treatment programs. Until recently, acute malnutrition has not been given much recognition beyond humanitarian emergency interventions.
- Since the 1990s a very effective SAM treatment protocol with low case fatality has been developed and made available. The availability of ready-to-use therapeutic food (RUTF) and the CMAM approach in the early 2000s made large-scale management of SAM possible with improved access and coverage.
- A larger number of children are affected by underweight and stunting than are by acute malnutrition, which demonstrates that a higher mortality risk is associated with acute malnutrition. Addressing acute malnutrition with an effective treatment at large scale will have a significant impact on mortality at the population level (see the Lancet's 2008 "Maternal and Child Undernutrition" series for further information).
- Acute malnutrition occurs in both emergency and non-emergency settings, but it is sometimes difficult to draw the line between the two:
  - Many countries experience protracted emergencies (e.g., South Sudan, Democratic Republic of Congo).
  - Some non-conflict settings like India have high general acute malnutrition (GAM) because of poverty.
  - The SAM/MAM case load in a country is determined by both prevalence and total population. Both are high in Pakistan and India. Therefore, a large concentration of cases can occur outside high-profile emergencies.
- Children have a right to treatment for acute malnutrition, as they do for other illnesses (e.g., malaria, pneumonia), regardless of where they live. It is vital to find ways to reach them over the short, medium and long term.

Other factors, like HIV, can lead to high SAM levels even when GAM is low (e.g., Malawi).

#### HANDOUT 1.5

#### **CMAM PRINCIPLES**

#### MAXIMUM ACCESS AND COVERAGE

Goal: Bring treatment close to where people live and make it less costly to access by having many decentralized sites and regular (weekly or biweekly) outpatient services.

- Outpatient care can be managed by health care providers with a variety of expertise. This reduces the need for highly trained clinical staff.
- Bringing care into the home reduces opportunity costs and disruption to the family.

#### **TIMELINESS**

Goal: Start treatment before the onset of life-threatening illnesses.

- Strong community outreach allows for early detection of severe acute malnutrition (SAM), ensuring that children are found, referred and treated on a timely basis.
- Decentralized services allow for early presentation because families can be referred to health facilities with outpatient care close to home.

#### APPROPRIATE MEDICAL CARE AND NUTRITION REHABILITATION

Goal: Provide the right treatment to children in need.

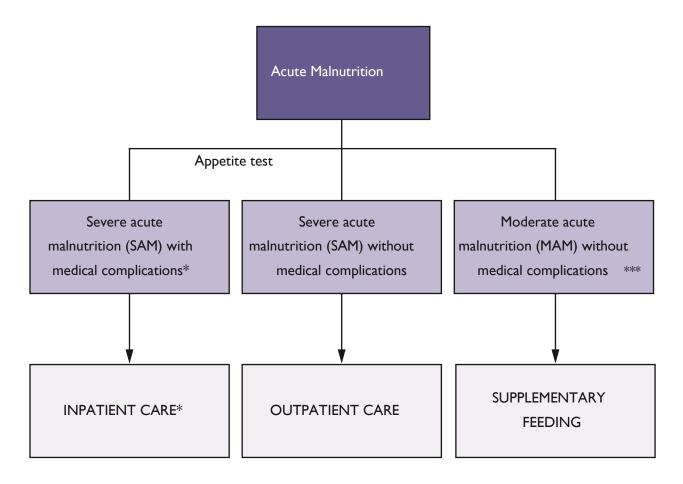
- CMAM recognizes that the severity of illness in children with SAM can range widely. Those with medical complications or no appetite are referred to inpatient care. Those with no medical complications and an appetite are referred to outpatient care.
- Once children are identified with acute malnutrition, they must be seen by a health care provider with the skills to assess them.

#### CARE AS LONG AS IT IS NEEDED

Goal: Reduce barriers to access and prevent relapse.

- Programs are designed to minimize default to ensure that children stay in the programme until they recover.
- Strong community outreach helps to identify and reduce barriers to access.
- Strong health service capacity ensures that treatment can be offered on an ongoing basis and is available as long as there is a need and supplies are present.

# HANDOUT 1.6 CLASSIFICATION OF ACUTE MALNUTRITION FOR CMAM



- \*Medical complications include severe bilateral pitting edema, Marasmic kwashiorkor, anorexia, intractable vomiting, convulsions, lethargy or not alert, unconsciousness, lower respiratory tract infection (LRTI), high fever, severe dehydration, severe anemia, hypoglycaemia, and hypothermia.
- \*\*Others admitted to inpatient care are: infants less than 6 months with SAM (bilateral pitting edema or visible wasting), children over 6 months of age who weigh less than 4 kg, and children with SAM in outpatient care who are losing weight or have static weight for five weeks.
- \*\*\* Children with MAM and medical complications are admitted to supplementary feeding services or programs (known as SFPs in the emergency context) and receive supplementary food rations but are referred for medical treatment and return to supplementary feeding when medical complications are resolved.

# HANDOUT 1.7 SCREENING AND ADMISSION USING MUAC

#### MID-UPPER ARM CIRCUMFERENCE (MUAC) TAPE



#### MUAC ONLY FOR REFERRAL AND ADMISSION

#### For children 6-59 months:

RED	SAM	MUAC < 115 mm and/or bilateral pitting edema
YELLOW	MAM	MUAC > 115 mm and < 125 mm
GREEN	Normal	MUAC > 125 mm

- MUAC is recommended as the best tool for effective CMAM services. The World Health
  Organization (WHO, 2005) has endorsed MUAC as an independent criterion for referral and
  admission to treatment services for severe acute malnutrition (SAM). However, national
  guidelines may also require the use of weight-for-height (WFH) in addition to MUAC.
- MUAC < 115 mm indicates severe wasting in children age 6-59 months. MUAC ≥ 115 mm and < 125 mm indicates moderate wasting (cutoffs being debated).
- Children age 6-59 months who are referred from the community with a red MUAC (<115 mm)
  are automatically admitted to outpatient care if they have an appetite and no medical
  complications.</li>
- In some situations, cutoffs may be adjusted to accommodate available resources. For example, several countries, such as Ethiopia, use MUAC < 120 mm as the cutoff for admission to services to manage moderate acute malnutrition (MAM).</li>

#### SCREENING AND ADMISSION USING MUAC

- MUAC is simple, quick, accurate and inexpensive, and color-coded tapes are suitable to be used by people who are illiterate/innumerate but trained.
- Identifying SAM with MUAC tapes can help people in the community better recognize which children need treatment: those who are very thin (a red MUAC).
- MUAC automatically selects younger children, those who are most at risk.
- MUAC is a better indicator of mortality risk associated with undernutrition than WFH.<sup>1</sup>

<sup>&</sup>lt;sup>1</sup> See Myatt et al (2007), FNB or www.who.int/child\_adolescent\_health/New\_Publications/nutrition/CBSM/tbp\_1.pdf. Compiled and Edited by Dr. Abdul Rehman Pirzado pirzado@gmail.com



- MUAC involves only one measurement, while WFH requires two measurements and one calculation.
   As a result, there are fewer chances for error with MUAC and the process takes less time.
- MUAC-only admission reduces the chance that children will be rejected at an outpatient care site because a referral based on MUAC is an automatic entitlement for admission.

#### CONSIDERATIONS IN USING MUAC

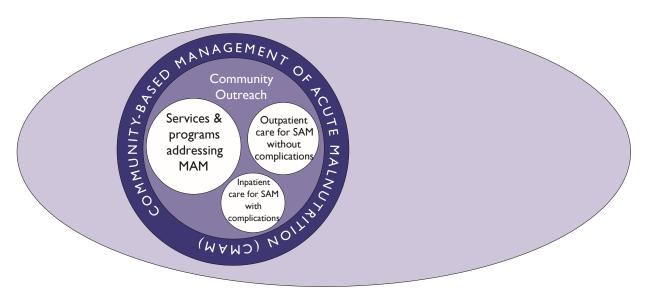
- MUAC and WFH will identify slightly different groups of children as having SAM. Some children with MUAC < 115 mm can have a WFH z-score > -3 (WHO standards) or WFH > 70% of the median (National Centre for Health Statistics [NCHS] references) and vice versa. Therefore, different discharge criteria are applicable depending on the means of admission, which also includes bilateral pitting edema.
- If a young infant's age is unknown, the age is estimated by the mother/caregiver. If this is not possible, the ready-to-use therapeutic food (RUTF) appetite test can be used. If the infant can swallow the RUTF, then s/he can be safely treated in outpatient care if identified with SAM. No lower cutoff proxy based on length is applicable, neither for the use of MUAC nor for admission to outpatient care for SAM without medical complications.

Health care providers must be trained and regularly monitored for the standardization of MUAC measurements.

#### HANDOUT I.8

#### CMAM COMPONENTS AND HOW THEY WORK TOGETHER

#### CORE COMPONENTS: COMMUNITY-BASED MANAGEMENT OF ACUTE MALNUTRITION



#### **I.Community Outreach** involves:

- Community assessment and mobilization
- Active case-finding to ensure early detection, early presentation and referral
- Education and sensitization of the community so that they know how and where to bring their children for screening and treatment
- Case follow-up

To establish the most effective outreach, CMAM makes it a priority to:

- Understand local barriers to access and service uptake
- Explain acute malnutrition and the objectives of the services in readily understandable local terms
  - o Services and/or programs to prevent undernutrition
- Engage a broad array of local institutions and community outreach systems and initiatives
- **2.Outpatient Care** is provided to children 6-59 months with severe acute malnutrition (SAM) and appetite but no medical complications. The following services are provided through outpatient care follow-on sessions to the health centre:
  - Medical assessment and anthropometric monitoring
  - Nutrition rehabilitation with ready-to-use therapeutic food (RUTF) □□Basic medical treatment
  - Medical assessment, anthropometric monitoring and treatment are based on simple protocols.

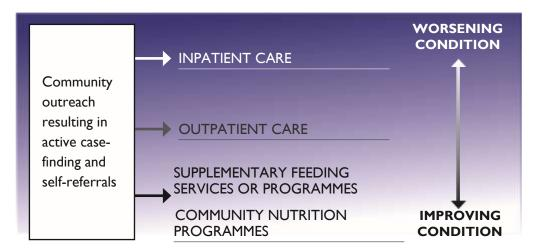
- **3. Inpatient Care** is provided to infants below 6 months of age with SAM and to children 6-59 months with SAM and medical complications and/or no appetite.
  - Medical treatment and nutrition rehabilitation is provided according to World Health Organization (WHO) and/or national protocols
  - Children 6-59 months return to outpatient care when the medical complication is resolved and appetite returns
  - Infants receive specialized treatment until full recovery
- **4. Management of Moderate Acute Malnutrition (MAM)** can occur through supplementary feeding services or programs. Where such services do not exist, linkages can be created with other prevention and treatment programs, such as community nutrition programs, aimed at moderately malnourished children.

#### REFERRALS TO AND BETWEEN CMAM COMPONENTS

Referrals to CMAM services are fueled by strong community outreach resulting in active case-finding and self-referrals by community members. Admission criteria determine which service component a child is admitted to initially.

Referrals between CMAM service components follow established criteria. Children initially admitted to inpatient care will move to outpatient care as soon as their medical complication is resolved and their appetite returns. After discharge from outpatient care, the children are referred to nutrition programs in the community (e.g., PD Hearth, GMP) or, in emergency contexts, to SFPs.

#### REFERRALS TO AND BETWEEN CMAM SERVICE COMPONENTS



Effective and smooth referrals between the components are essential. This is facilitated by:

- The action protocol
- The use of referral slips, which ensure that full information on the child including reason for referral is available
- Good communication between staff in inpatient care and outpatient care

# HANDOUT 1.9 CASE STUDIES

#### HANDOUT 1.10

## IMPLEMENTING CMAM IN DIFFERENT CONTEXTS EMERGENCY AND POST-EMERGENCY SETTINGS

- CMAM services have been implemented in emergency settings since 2001. More recently, outpatient care for the management of acute malnutrition has occurred in non-emergency and high HIV prevalence settings.
- For CMAM programs that were started by nongovernmental organizations (NGOs) in an
  emergency context and handed over to the Ministry of Health (MOH), initial performance results
  after handover are encouraging. Longitudinal data on outcome indicators are necessary to better
  judge the performance and sustainability of quality of the integrated CMAM services over time.
- In an emergency, CMAM interventions follow a hierarchy of interventions. The needs of the greatest number should be a priority. In practice, this means that securing a general ration for the whole population takes priority over setting up services for target groups within the population.
- In an emergency, large numbers of children can be reached through decentralized and/or mobile outpatient care sites.
- To date, there are three scenarios for emergency CMAM interventions:
  - Short-term, life-saving intervention with little or no attempt to hand over CMAM services to the DOH or integrate them into routine health services (Handout 1.9 Case Study 1)
  - Integrated CMAM services in a development context (Handout 1.9 Case Study 2)
  - Emergency CMAM intervention that evolves into post-emergency services that are handed over to the DOH and integrated into routine health services (Handout 1.9 Case Study 3)
- External agencies often start their involvement during a crisis but ideally will continue to support
  the health system during the post-crisis transition to establish basic CMAM capacity. This will
  prepare the local health services for future seasonal or sudden increases in severe acute
  malnutrition (SAM), and if another crisis occurs, the country will require fewer external resources
  because local capacity will have been maintained.

#### HANDOUT I.II

## FACTORS TO CONSIDER IN SEEKING TO PROVIDE SERVICES FOR THE MANAGEMENT OF SAM

#### **ENABLING ENVIRONMENT**

- Effective Ministry of Health (MOH) leadership and coordination mechanisms are essential to ensure that various agencies, including government and nongovernmental organizations (NGOs) running programs for children with acute malnutrition, collaborate. Technical task forces and/or coordination meetings at various levels should be put in place.
- Prevention of undernutrition should be the first policy priority, but treatment is needed for children with SAM because they have a high mortality risk.
- National guidelines must be in place to standardize treatment protocols and monitoring tools. The
  guidelines should describe the community-based approach to manage SAM that builds upon and links
  with existing inpatient care, nutrition programs and primary health care (PHC).
- Free treatment for malnourished children must be ensured.
- District health managers should develop a contingency plan to meet and manage additional needs if the number of children requiring CMAM services exceeds capacity.

#### **ACCESS TO SERVICES**

- Centralized inpatient care for SAM with medical complications should be provided in a health facility with 24-hour care.
- Decentralized outpatient care for SAM without medical complications should be provided in health facilities. One health care provider can manage 10-15 children a day in outpatient care as part of routine health services. In emergencies, services could be further decentralized in the community and provided by mobile teams. Outpatient care sites should be set up within a day's walk from and back to a settlement.
- Adequate referral mechanisms must be ensured so that once children with SAM are identified, they can access appropriate care.
- Qualified health care providers (i.e. qualified to perform a medical assessment, refer or treat children with SAM) must be available in adequate numbers.
- Community outreach for community assessment, community mobilization and active case-finding and referral should be in line with existing formal and informal health and community outreach systems and initiatives.
- Management of SAM as a routine health service means that a child presented at the health facility
  at any time should be assessed and treated for SAM, receive health and nutrition education for
  prevention of undernutrition, and be referred to other health services and initiatives as needed
  (e.g., integrated management of childhood illness [IMCI], growth monitoring and promotion [GMP],
  voluntary counselling and testing [VCT]). IMCI diagnostic tools and GMP programs should include
  the use of MUAC so that SAM can be identified and appropriate referral to CMAM can occur.
- Links with other community services and programs should be made as necessary (e.g., with food security, agriculture and livelihood programs to ensure increased access to high-quality foods).

#### **SUPPLIES**

 Adequate resources and supplies for effective management of SAM must be provided to all health facilities providing inpatient care and outpatient care for the management of SAM. This includes readyto-use therapeutic food (RUTF), F75, F100, ReSoMal, essential drugs, mid-upper arm circumference (MUAC) tapes, scales and height boards, treatment cards, and monitoring cards.



Regular transportation of supplies should be secured.

#### **QUALITY OF SERVICES**

- Having national CMAM guidelines with standardized treatment protocols fosters adherence.
- Support and supervision on clinical case management and organization of services improve performance.
- Standardized monitoring and evaluation (M&E) systems and tools compatible with the national health information system enhance quality of services and reporting.

#### **COMPETENCIES**

- Opportunities to integrate pre-service and in-service training for CMAM should be maximized.
- Internships at learning sites and learning visits provide real-time learning and rapid transfer of skills.
- In-service training for improved management of SAM must be provided to health care providers at all levels (i.e. district health managers, health care providers at health facilities, community outreach workers) so there is an effective integrated approach that links management and supervision, inpatient care, outpatient care, and other health services with one another.
- In-service training and support must be provided to community outreach workers (e.g., community health workers [CHWs], volunteers) who identify and refer children with SAM in the communities.
- Capacity development strategies should account for high staff turnover.
- A positive work and learning environment empowers and motivates health care providers (control workload).
- CMAM should become part of health care providers' roles, responsibilities and job descriptions, and health care providers should be accountable for meeting those responsibilities.
- Sharing information and experiences with peers and experts is essential for continually learning good practices.
- Formative research is critical for improving the effectiveness of services, promoting good practices, learning lessons and fostering programme integration and scale-up.

**LEVEL** 

Module I: Overview of Community-Based Management of Acute Malnutrition (CMAM)

# HANDOUT 1.12 INTEGRATING CMAM INTO ROUTINE HEALTH SERVICES AT THE DISTRICT

- Existing health services and initiatives should be mapped and the programme planned with the relevant authorities and agencies to prevent duplication, build upon and strengthen existing structures and systems, and ensure that referral pathways, roles and responsibilities are clear.
- Health facilities with existing inpatient care for severe acute malnutrition (SAM) (e.g., therapeutic
  feeding centre [TFC], nutrition rehabilitation unit [NRU], hospital ward) can be adapted to also
  establish outpatient care for the management of SAM without medical complications in their outpatient
  department (OPD). This takes the burden off the inpatient care staff, which will continue to treat
  children with SAM and medical complications until they are stabilized and can be referred to outpatient
  care.
- Good communication between health care providers managing inpatient care and outpatient care is important for strong links and referral between those services.
- Existing community outreach networks can provide a platform for the community outreach work required for successful CMAM implementation. Assessing what is already in place and identifying potential links to those services are key to making the best use of resources available.
- CMAM can be integrated into child health and nutrition services at first-level health facilities. Bilateral
  pitting edema and mid-upper arm circumference (MUAC) checks can be added to IMCI diagnostic tools
  so that children with SAM can be identified at any contact point within the health care system and be
  referred for appropriate treatment.
- CMAM can also be linked with other health services such as malaria prevention, voluntary counselling and testing (VCT), family planning, and provision of relevant information, education and communication (IEC) materials.

# HANDOUT 1.13 ESSENTIALS OF CMAM

#### **ESSENTIALS OF CMAM**

- 1. Acute malnutrition is a significant public health concern. It is estimated that 20 million children around the world suffer from severe acute malnutrition (SAM). Children suffering from SAM have an increased mortality risk. Current estimates suggest that SAM contributes to about 1 million deaths of children under 5 every year.
- 2. CMAM is a new approach to treating SAM. The principles of CMAM are maximum coverage and access (reaching as many children with acute malnutrition as possible), timeliness (early identification and referral before medical complications develop) and appropriate care (outpatient care for children with SAM without medical complications as long as needed and inpatient care only for those with SAM and medical complications). Evidence from emergency contexts has shown that about 80 percent of children with SAM can be treated as outpatients.
- 3. To reach the maximum number of children with acute malnutrition, trained health care providers must be able to reach the majority of these children in their communities, where they can access health facilities as outpatients and continue treatment in their homes. Coverage and access are achieved by providing CMAM outpatient care in decentralized health facilities or by establishing mobile outpatient care sites (in the case of emergencies). This differs from the centre-based approach, where all children with SAM are treated as inpatients for both stabilization and rehabilitation until weight recovery is achieved.
- 4. Recent innovations have made CMAM possible:
  - Ready-to-use therapeutic food (RUTF), which can be used safely at home without refrigeration and in areas where hygiene conditions are not optimal, meaning children can be treated at home
  - Using an acute malnutrition classification that divides SAM into two categories--SAM with medical complications and SAM without medical complications--to determine treatment (see below)
  - Screening and admission using mid-upper arm circumference (MUAC) which is simple, accurate and inexpensive, and makes active case-finding, referral and admission transparent
- 5. Treatment for SAM differentiates between SAM with medical complications and SAM without medical complications:
  - Children with SAM without appetite or with medical complications are treated in inpatient care
  - Children with SAM and appetite and no medical complications are treated in outpatient care
  - Infants under 6 months with SAM are treated in inpatient care

Children with moderate acute malnutrition (MAM) with appetite and no medical complications are treated in services or programs that manage MAM, such as supplementary feeding), if available.



- 6. CMAM has four essential components: community outreach, outpatient care for children with SAM without medical complications, inpatient care for children with SAM with medical complications and for infants under 6 months with SAM, and supplementary feeding for children with MAM (depending on the context). In some cases, supplementary feeding may not be available. Effective and smooth referral among the components is essential. Using an action protocol helps health care providers determine which children require inpatient care and follow-up at home. To date, the protocols used in outpatient care are aimed at children 6 to 59 months old.
- 7. Evidence from emergency programs has demonstrated that the community-based approach works very well. Recovery rates, mortality rates and default rates are all within Sphere Standards. Coverage ratios are much higher than those seen in centre-based services.
- 8. CMAM can be implemented in a variety of contexts (e.g., emergency, non-emergency, high HIV prevalence). The CMAM components should complement existing services.
- 9. CMAM should be integrated into existing health facilities and run as a component of primary health care (PHC) where possible. Linkages can be made to other child health services (e.g., integrated management of childhood illness [IMCI], HIV services, prevention services).
- 10. In recent years, there have been several key developments and commitments at the global level regarding the acceptance of CMAM.



# HANDOUT 1.14 FIELD VISIT CHECKLIST

)BS	SERVE THE FOLLOWING ACTIVITIES, IF POSSIBLE:
	Admission of children with severe acute malnutrition (SAM)
	Discharge of children with SAM
	Outpatient care follow-on sessions  -Anthropometric measurement -Medical assessment
	-Supply of ready-to-use therapeutic food (RUTF)
IS	CUSS WITH STAFF THE FOLLOWING:
	What do they like and dislike about the CMAM service?
	How does this programme affect their overall workload?
	What shortcomings or problems do they see with the service?
	How do they work with volunteers?
	How do they link with other health services (e.g., expanded programme of immunization [EPI] voluntary counselling and testing [VCT])?
	What type of support is provided to the child's family after the child is discharged (e.g., microcredit support, agricultural support, IYCF counselling)?
IS	CUSS WITH MOTHERS/CAREGIVERS THE FOLLOWING:
	How did they find out about the service?
	What do they like and dislike about the service?

# HANDOUT 1.15 POWERPOINT PRESENTATION SLIDE IMAGES